
# PRESENTATION ON THE DEMENTIA STRATEGY

JOINT ADULT SOCIAL CARE AND HEALTH AND WELLBEING SCRUTINY COMMISSION - JANUARY 2015

# NATIONAL AND REGIONAL INFORMATION OF INTEREST

#### 850,000 people live with dementia in the UK

...if we don't take action this number is predicted to rise to over two million by 2051.






#### The risk of dementia increases with age

#### 1 in 688 people under 65 have dementia.

#### 1 in 14 people over 65 have dementia.



#### 1 in 6 people

over 80 have dementia.



#### Dementia costs the UK £26.3 billion a year

That's enough to pay the annual energy bill of every household in the country.



Alzheimer's Society (2014a).

Dementia UK: second edition. London: Alzheimer's Societ

Alzheimer's Society

Leading the fight against dementia

# UPDATE ON THE PROGRESS OF LLR JOINT DEMENTIA STRATEGY

## DEMENTIA - ACHIEVEMENTS

- A memory assessment pathway has been developed from primary to secondary care and back into the community
- Respite care and response to crises are available through adult social care
- Carers receive information on dementia in primary and secondary care, via Dementia Care Advisors, the voluntary sector and from other services such as memory cafes, dementia activity groups
- Reablement and intermediate care pathways are being developed with input from staff working with people with dementia
- The memory pathway Primary Care Secondary Care (Memory Clinic) Dementia Care Advisor is well established but the shared care protocol is not yet agreed
- Due to the successful increase in dementia diagnosis, the Dementia Care Advisor service is working to capacity. A service review has identified several options to resolve this, pending further refinement through the Better Care Together dementia workstream

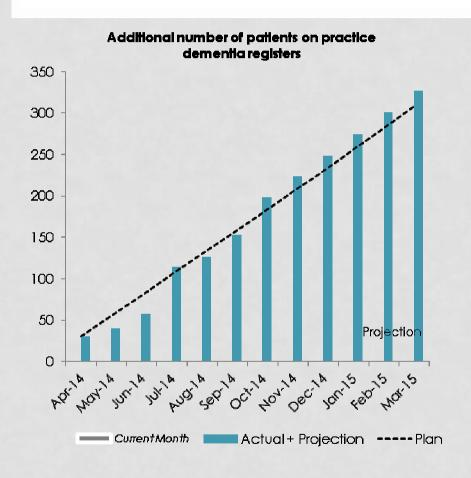
## **DEMENTIA - ACHIEVEMENTS**

- People with dementia are supported to live independently and safely within their own homes through, for example, outcome focused domiciliary support, assistive technology and access to community services via Dementia Care Advisors – this supports the reduction of inappropriate hospital admissions
- Awareness of dementia and the availability of services continues to be raised through events such as Dementia Awareness week which was launched at the Shree Hindu Mandir Temple and Dementia Friends sessions which have been delivered locally to nearly 1000 people
- A Quality Assessment Framework is used to monitor the quality of care in residential and nursing homes – a dementia specific QAF will be developed – the East Midland Clinical Strategic Network is looking at a set of standards

## DEMENTIA – WORK IN PROGRESS

- Better Care Together
  - Workstream under the Frail Older People priority of Better Care Together
  - Data gathering now
- NHS Monies allocated for continuation of Hospital Liaison Scheme
- Appointment of Project Lead awaited
- Regular liaison with BCT lead to raise awareness of pressures to inform development and resource allocation
- Potential project to explore the reasons for under representation of BME communities in dementia services

## **DEMENTIA - OBJECTIVES**



#### Objective:

Increase the number of patients on dementia register as % of the LCCCG Prevalence Rate to 67% (national average is 48%)

#### Current position:

On target to exceed this target. If current trend is maintained, the CCG will achieve 72% by year-end

#### Other actions:

Dementia awareness sessions have now been provided for approximately 350 practice/CCG staff

Dementia diagnosis now forms part of GP practice locality meeting agendas.

Following the excellent feedback from the Dementia Awareness Week launch event the CCG are looking at planning a series of 'mini-dementia roadshows' in partnership with the City Council.

## **CHALLENGES**

- Increase in diagnosis whilst positive means more people needing support from
  - Dementia Care Advisors
    - Service just had a light review by ASC commissioners, highly valued but severe capacity issues
  - Community support services
    - No additional money same services more people
  - Secondary care
    - Additional referrals from primary care = longer waiting times
  - Primary care
    - Lack of shared care protocol = patients retained in secondary care
    - BCT will help with this
  - Carers services
    - No additional money same services more people
- Need to be clear about partner's responsibilities re funding and provision

### DIAGNOSIS OF DEMENTIA IN LEICESTER ACCORDING TO WARD AREA

Ward name	Registered resident population	No. with Dementia	Est Prev of Dementia	DEM_UCL	DEM_LCL	Signif-icance cw Leicester	Signif-icance cw England
Abbey	15,948	48	0.30%	0.22%	0.59%	lower	lower
Aylestone	11,736	80	0.68%	0.5499	0.83%	higher	
Beaumont Leys	17,751	59	0.33%	0.24%	0.41%	ower	lower
Eelgrave	13,085	42	0.32%	0.2296	0.42%	lower	lower
Eraunstone Park and	40.700		0.730/				
Fowley Fields	19,788	142	0.72%	0.60%	0.84%	h'gher	higher
Castle	25,753	51	0.19%	0.14%	0.25%	ower	lower
Charnwood	15,075	66	0.41%	0.3195	0.51%		lower
Coleman	15,719	65	0.89%	0.29%	0.43%		lower
Byington	11,875	83	0.70%	0.55%	0.85%	higher	
Eyres Monsel	12,599	95	0.75%	0.60%	0.90%	h'gher	higher
Fosse	13,576	68	0.50%	0.38%	0.61%		
Freemen	12,999	78	0.60%	0.45%	0.75%		
Humbers: one and Hamilton	20,299	114	0.55%	0.45%	0.65%		
Knighton	18,220	124	0.68%	0.55%	0.80%	h gher	
Latimer	15,351	41	0.27%	0.1399	0.35%	lower	lower
New Parks	18,754	94	0.50%	0.40%	0.60%		
Fushey Mead	17,502	84	0.43%	0.53%	0.53%		
Spinney Hils	28,608	81	0.29%	0.22%	0.35%	lower	lower
Stoneygate	23,125	67	0.29%	0.2295	0.85%	lower	lower
Thurncourt	11,039	90	0.81%	0.65%	0.93%	higher	higher
Westcotes	13,802	51	0.37%	0.2795	0.47%		lower
Western Park	10,898	58	0.53%	0.89%	0.67%		
Leicester	366,502	1,681	0.45%	0.4496	0.43%		lower
England	56,012,096	318,669	0.57%	0.57%	0.57%		
Leicester	378,433	1,745	0.45%	0.4495	0.43%		

Significantly higher than Leicester Significantly lower than

## DIAGNOSIS OF DEMENTIA IN LEICESTER ACCORDING TO ETHNICITY

Ethnic Category	Freq of dementia diagnosis (QOF)	Proportion	Lower	Upper	>65 in Leicester (Census)	Leicester Proportion
White/White British	1,172	78.8	76.7	80.8	26,035	70.0
Asian/Asian British	250	16.8	15.0	18.8	9,557	25.7
Black/Black British	44	3.0	2.2	3.9	1,115	3.0
Mixed	8	0.5	0.3	1.1	224	0.6
Other	13	1.1	0.7	1.7	285	0.8
Not recorded	383	100.2				
	1,870				37,216	

## **DEMENTIA - SUMMARY**

- The LLR Joint Dementia Strategy finished in 2014.
- Dementia is identified as a priority in the Better Care Together Strategy.
- Awaiting Project Lead to drive forward
- Local Diagnosis rate is well above the national average.
- Memory Pathway is well established with supporting services but all under pressure
- Health & Well Being Strategy monitors delivery of the LLR Strategy
  - Indicator number of people accessing community services